




Coloured Toplights


The height of understated elegance. Inspired by nature, these beautiful toplights can be used to great effect to enhance your conservatory or windows. Choose from an attractive array of floral or traditional motifs to imbue your windows with a subtle, yet striking refinement.


Each design is delicately traced with refined lead work to draw the eye and create a charming focal point within your home.



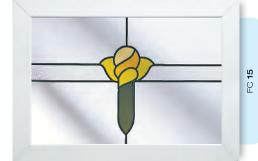







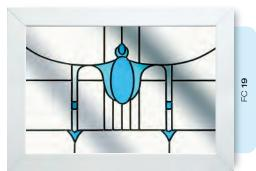




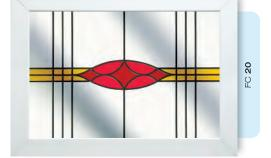



Coloured Toplights

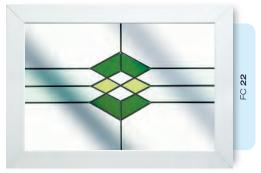















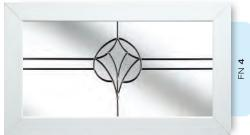
Glass designs shown as 350 x 520mm







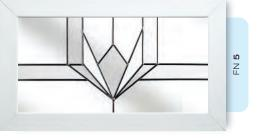




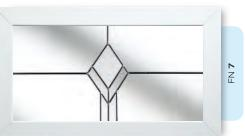


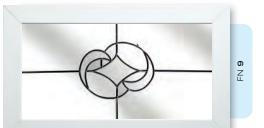
Subtle and minimalist. Select from an attractive range of textured glass effect designs to introduce an air of delicate elegance to your conservatory or window toplights.

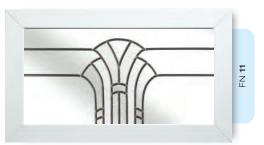


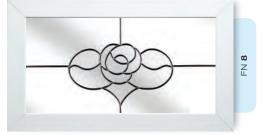




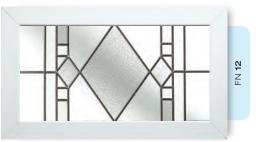





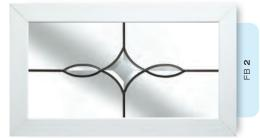








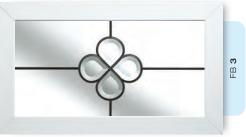





Simple Bevel Designs

Effortlessly elegant. The pure clarity of these simple bevel designs has been created to catch and reflect the light from their multifaceted surfaces. Each beautifully designed piece or cluster, is attractively finished with delicate leadwork.


Light reflecting and easy to clean, this range will complement both town and country houses with timeless style and simplicity.











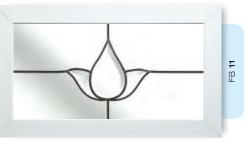

















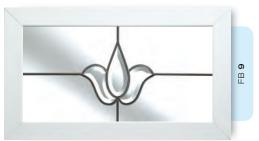

























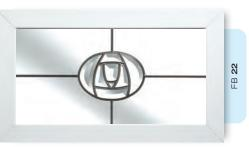


Ornate Bevel Designs

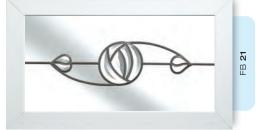
This stunning range of intricately faceted bevel designs offer the ultimate in light reflecting brilliance. Traditional and elegant motifs are encapsulated in leadwork to create an alluring ambience in your conservatory, sitting room or hallway.


Wherever you choose to enjoy these ornate bevels, your home will shimmer and sparkle with the reflected sunlight from their multifaceted surfaces.





Glass photography copyright © RegaLead Ltd





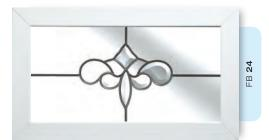





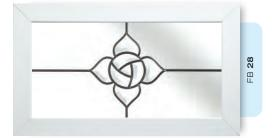
Image courtesy of Ultraframe UK Ltd




- Color

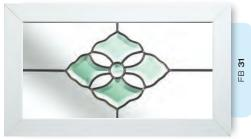
FB **33**











Shown in Green. Also available in Blue, Bronze and Grey.

Shown in Grey. Also available in Blue, Bronze and Green.




Shown in Bronze. Also available in Blue, Green and Grey.

FB **32**










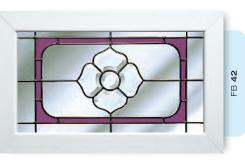
Ornate Bevel Designs

This palette of sumptuous hues reflects the sunlight to create a rainbow of colour within your home. Coordinate the multifaceted bevels with a harmonising border or colour to add a vibrant dash of originality to your bay window. Size restrictions may apply.



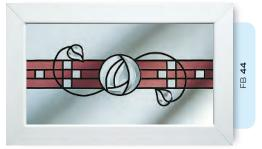


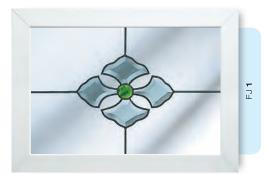


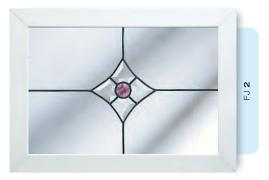





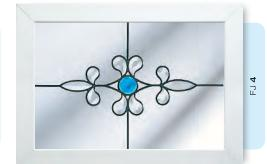













Jewels

The ultimate in opulent window adomment. Each richly coloured cast glass jewel is hand polished ensuring the design of your choice will capture and reflect every nuance of the changing light. We offer 6 coloured options in addition to the clear jewel.







Blue

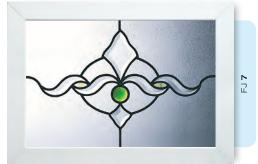
Red

Aquamarine









11



Nicholls and Clarke Glass Ltd 28 Barnes Wallis Road Fareham | Hampshire | PO15 5TT

> Telephone: 01489 589 858

> Fax: 01489 574 474

Email: info.glass@nichollsandclarke.com

Website:

www.ncglass.com









Due to the limitations in photographic and printing processes, actual colours may vary from those illustrated in this brochure and should be used for guidance purposes only. Nicholls and Clarke Glass Ltd reserve the right to alter specifications without prior notice.